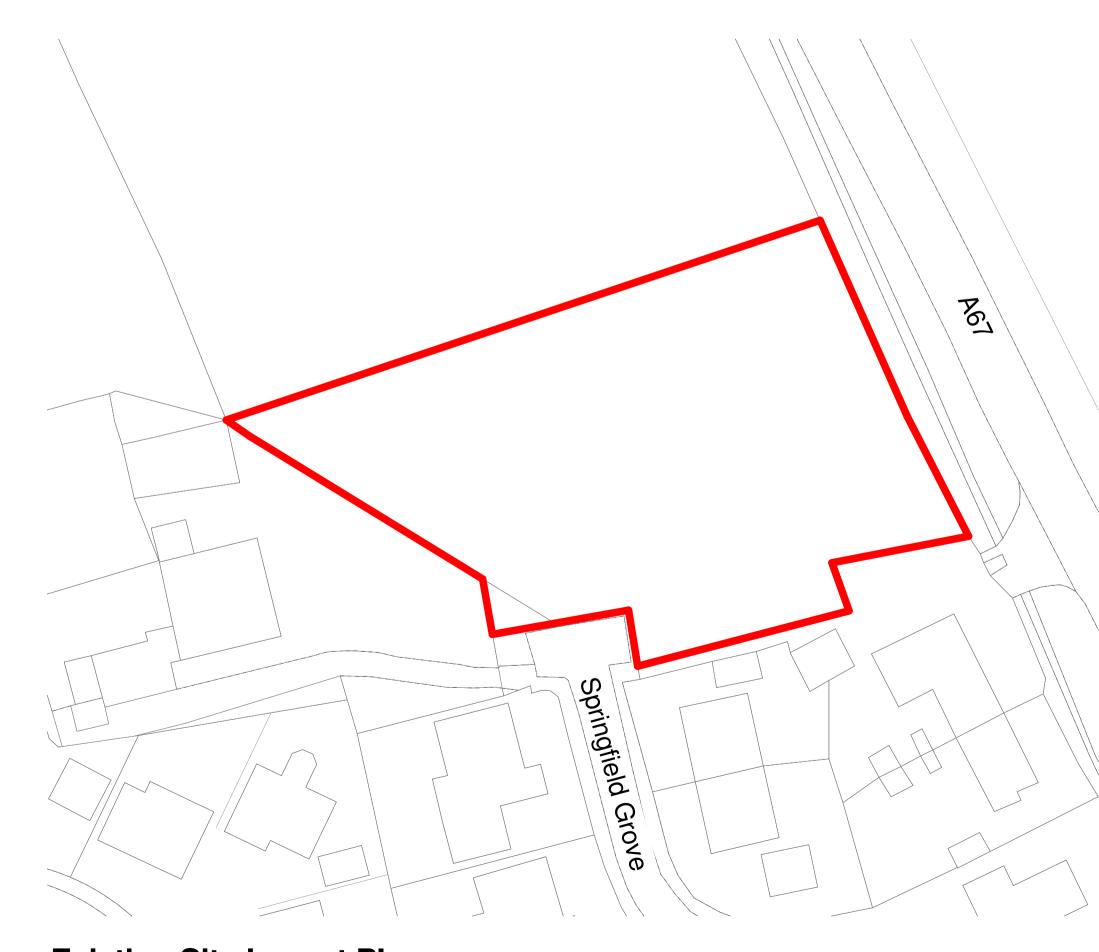


**Indicative Site Layout Plan** 1:500



**Existing Site Layout Plan** 



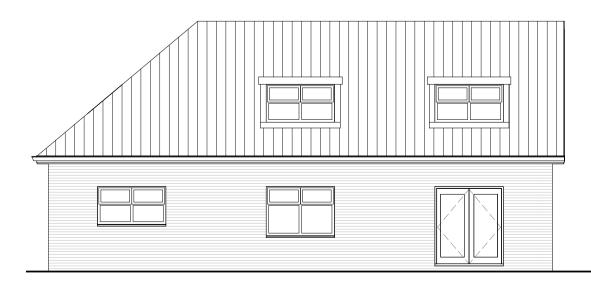
Illustrative Front Elevation (Bungalow) 1:100



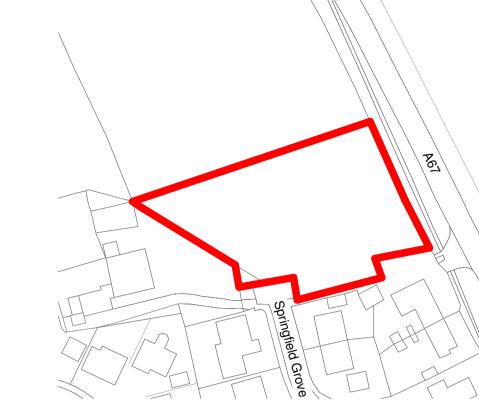
Illustrative Rear Elevation (Bungalow)



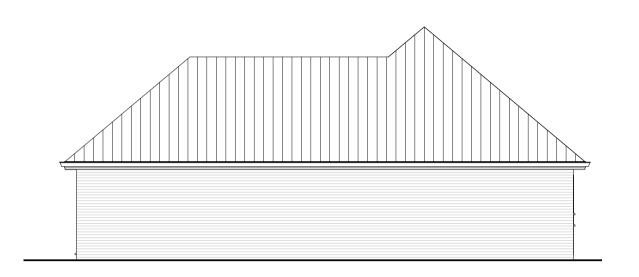
**Illustrative Front Elevation (Dormer)** 



**Illustrative Rear Elevation (Dormer)** 1:100



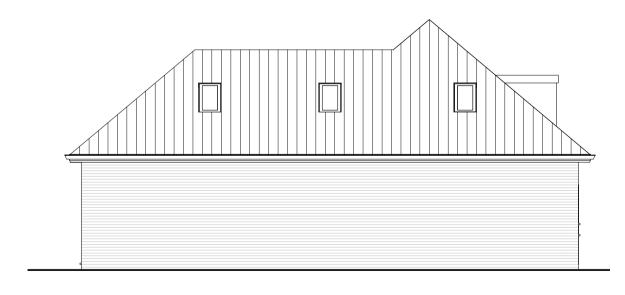
Location Plan
1:1250



Illustrative Side Elevation A (Bungalow)



Illustrative Side Elevation B (Bungalow)



Illustrative Side Elevation A (Dormer)

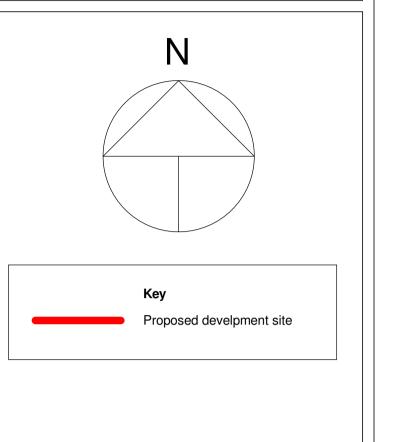


Illustrative Side Elevation B (Dormer) 1:100

NOTES

Do not scale from this drawing. Only figured dimensions are to be taken from this drawing.

This Drawing is Copyright and must not be reproduced without consent of Scott Adams Architectural Services.



Rev	Description	Date
CODE	SUITABILITY DESCRIPTION	
STATUS	PURPOSE OF ISSUE	

## **Scott Adams Architectural Services**

Email:scottadams87@hotmail.co.uk Mob:07817635898

Springfield Gove, Kirklevington

Residential Development

Mr & Mrs Adams

DRAWN BY SAd	CHECKED BY RH		DATE March 17	
SCALE (@ A1) As indicated	PROJECT 14039		NUMBER	
DRAWING NUMBER				REV
P100				